

Introduction


QC-CALC is the leader in data collection and Real-Time SPC, Minitab is an industry leader of 6-Sigma statistical software, and Excel is the industry standard in spreadsheets. SPC Office Buddy was written to tie these "best-in-class" products together into a simple, easy-to-use, comprehensive reporting tool to save time and money.

Key Benefits

- No more manually entering tolerances into Minitab
- No more time-consuming typing of customer required reports, and no more Excel macros
- Data is sent directly to Minitab
- AS9102 Rev Cs, PPAPs, and other custom Excel reports are created in seconds using existing Excel reports
- Scheduled batches can run multiple reports automatically
- Fully automated Non-Normal data identification using Goodness-of-fit tests

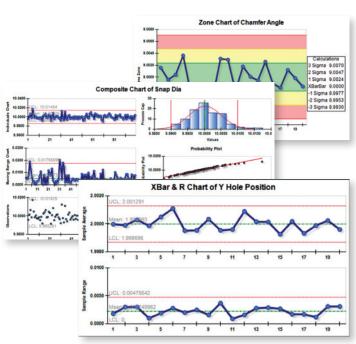
Excel Jobs

SPC Office Buddy integrates directly with Minitab and Microsoft Excel to run reports using data collected by QC-CALC Real-Time. Minitab receives data, tolerances, and commands to run charts and statistics. Buddy then uses the results to create the desired report. Excel Jobs can be set up in minutes placing data, charts, and statistics where desired without using macros. Complex reporting is reduced from hours of cutting, pasting, and typing to mere seconds!



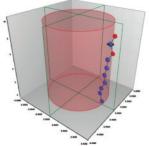
Prolink Charting - Charts and Statistics

Create charts and statistics without the need for Minitab. These charts can be used automatically in Excel Jobs.



3D True Position Chart

The 3D True Position chart combines the linear and positional charts using time as the 3rd dimension.



Non-Normal Data

When measurement data is non-normal, Buddy can optionally perform a series of Goodness-of-fit tests (or command Minitab to do so) and use the highest P-value for running charts.